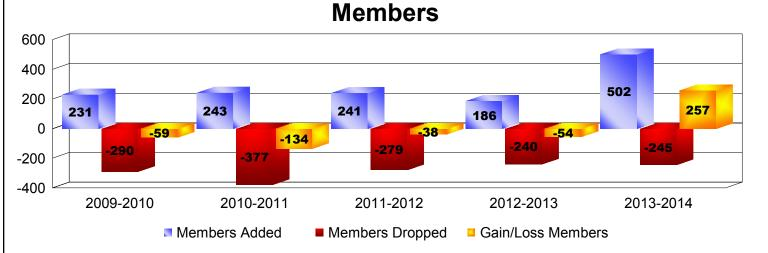
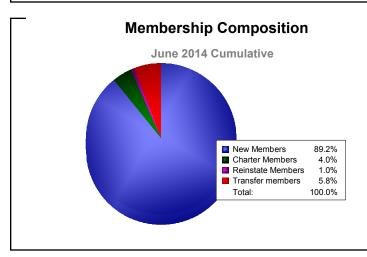
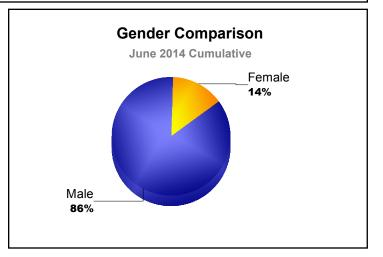
District 331 A

Year	New Clubs	Dropped Clubs	Gain/ Loss Clubs	New Members	Charter Members	Reinstate Members		Total Member Added	Total Members Dropped	Gain/ Loss Members
2009-2010	0	-1	-1	217	1	3	10	231	-290	-59
2010-2011	1	-6	-5	166	52	2	23	243	-377	-134
2011-2012	1	0	1	212	27	2	0	241	-279	-38
2012-2013	0	0	0	177	2	6	1	186	-240	-54
2013-2014	1	0	1	448	20	5	29	502	-245	257
Average	1	-1	-1	244	20	4	13	281	-286	-6
0 -1 -2 -3 -4 -5 -6	0 -1	1		-5	1 0		00	01	<u> </u>	
	2009-2010		2010-2011 New Clubs		2011-2012 Dropped Clubs		2012-2013 Gain/Loss Clubs		2013-2014	
Members										







MBR0065